

Nylon (Black)



Wheel Features

Tread Material:	Nylon	Core Material:	Nylon
Bearing:	Needle Bearing	Tread Hardness:	75D±3
Temperature:	-30°C~90°C	Running Speed:	4km/h



Note: Use beyond temperature range or beyond the recommended speed may shorten product life or even damage the product.

- Needle bearing, high load capacity
- 💎 Enhanced nylon material,high load capacity,low starting force
- No deformation,anti-aging,endurable to humid environment
- Hard wheel material, it may damage epoxy flooring
- Wheel running may cause some noise

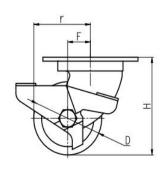


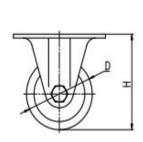
Rolling resistance	Excellent
Wear resistance	Excellent
Operating noise	Acceptable
Floor surface preservation	Acceptable

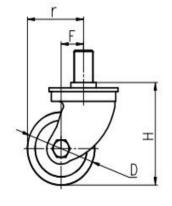
Bracket Features

- Side brake, easy to operate
- 💎 Bracket made of pressed steel plate, firm and strong
- Reinforced riveted, close gap, high structural strength
- Electrophoretic treatment,salt spray test over 72 hours
- This brake is a little hard to operate, for the most solid braking effect
- Wheel brake only, without direction lock function

Parameter	57		П		+		R
(mm)	KG					T	
Wheel Size	Capacity	Wheel Dia.	Wheel Width	Total Height	Offset	Swivel Radius	Swivel Radius
2.5"	150 kg	65	46	90	24	56.5	96
3"	200 kg	75	46	100	25	62.5	96







[English]



Nylon (Black)



Mounting Drawing

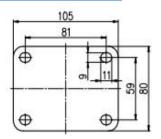


Plate Swivel/Brake

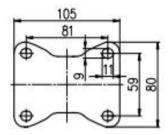
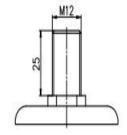


Plate Fixed



Threaded Stem

Product ID

Product Images











Wheel	Size

F	P	la	ıt	e	S	W	/İ	V	e

Plate fixed

Plate swivel brake 30A02-1087

Threaded stem

Threaded stem brake

2.5" 3"

30A01-1087 30A06-1088

30A03-1087 30A08-1088

30A07-1088

30A04-1087 30A09-1088

30A05-1087

30A10-1088

Product Details

The side brake is easy to operate and large operating space





Double steel bowl design, stable structure, flexible rotation.

Dust ring can effectively protect dust and grease lubrication.

Needle bearing with high loading capacity.

